TU wien

(Blue)

Recy

rial

Mater

20

00.6

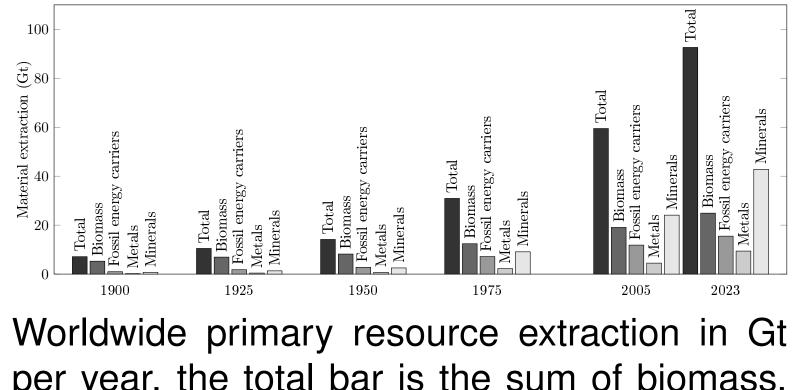
.6 Gt

Understanding Growth for Engineered Living Materials by simulating induced Gall Growth with an extended VirtualLeaf



Worldwide Resource Extraction






per year, the total bar is the sum of biomass, fossil energy carriers, metals and minerals [1].

Recycling - Unsuccessful

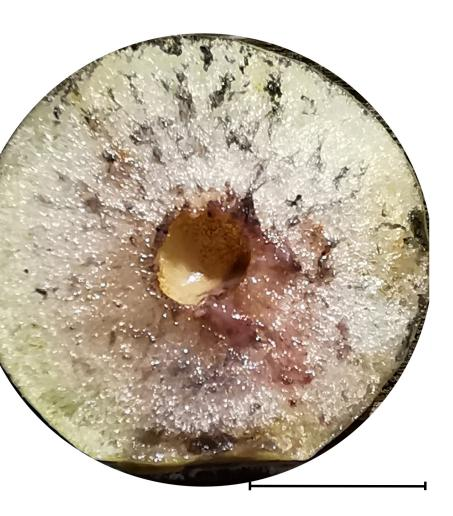
The	current	rocv-
	Current	recy-



Primary material extraction remains unbounded, even exhibiting exponential growth (See Worldwide Resource Extraction) [6, 7]. Modern composite materials demand diverse resources **sourced globally**, contributing to an annual primary resource extraction equivalent to a con-

Plant Galls as Model for Understanding Growth

Plant Galls frequently are regarded merely as manifestations plant can-Of induced by cer parasites. However, a nuanced examination of these structures unveils an intri-



cacy and control that amazes the engineer who is learning from Nature. Certain organisms, such as gall wasps, induce the growth of beading chambers in plants, providing a comfortable habitat for their offspring. Multiple instances of such structures are illustrated in the central image, with the scale bar denoting 1 cm.

crete **wall stretching 1000 meters in height and 1 meter in width encircling the globe**. (The picture illustrates the wall running through the skyline of New York). Half of last year's monumental Wall, representing the global waste output, is dismantled and discarded annually. Forecasts indicate a persistent trend that the width of this symbolic Wall is projected to increase by 3 centimetres each year. This Wall underscores the **escalating challenges** of primary material demands and waste generation [1].

cling methodology, involving collecting materials after the product's end of life for generic decomposition and subsequent reuse, exhibits inefficacy.

substan-Despite efforts invested tial in recycling since its around resurgence 1970, the proportion of recycled materials relative primary to extracted materials reached only 7.2% by 2023.

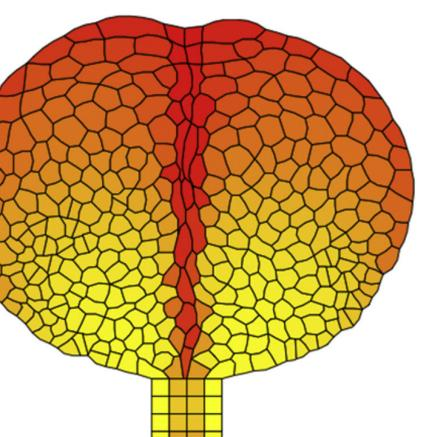
⁰ 2018 2020 2023 This discernible shortcoming underscores the imperative for a more transformative paradigm shift to alleviate resource consumption pressures effectively.



The research question is:

"How can such a minimal change by the inducing organism in the plant metabolism cause the macroscopic construction of a breading camber."

VirtualLeaf




The development of plants over their lifespan is a highly complex, continuous process. Developing **growth simulation algorithms** furthers our understanding

Engineered Living Materials (ELMs)

A new way of thinking about materials is necessary. **Living Nature has no recycling problems**, even though biological global net primary production is estimated to be 210 Gt of dry mass per year [2, 3]. For instance, chitin is an essential material that is used widely by insects for various functions [4] with no waste problem at all.

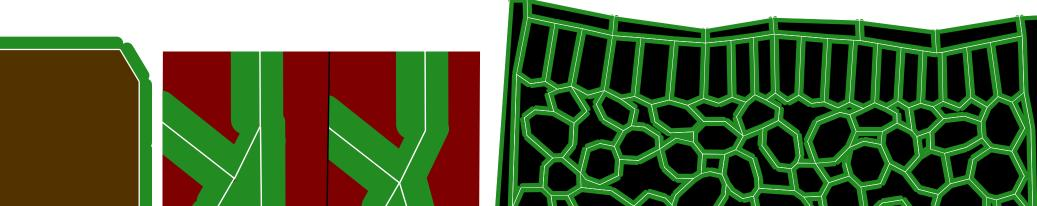
Biomimetics, has demonstrated the successful transfer of natural principles to technical applications.

However, in most cases, the sustainability aspect is not addressed in biomimetic technology transfer.



Current State of Development

We are implementing multiple **new features** in VirtualLeaf in cooperation with Ruth Grosseholz (Maastricht University) and Roeland M.H. Merks (University Leiden). Publication of these new features is in preparation.



of the driving forces behind this process. The VirtualLeaf [8] software package is successfully used for modeling plant and tissue growth.

The latest developments in using growth algorithms to develop leaves can reproduce the maturing of a leaf [9]. The **VirtualLeaf** is based on a single-layer 2D model of cells and their interactions.

This study maps the 3D plant-gall structure to a **2D representation**. The plane through the galls symmetry axis is used to reduce the simulation to two dimensions. This **reduces the complexity** and still represents plant-gall growth in detail.

Outlook

After releasing the new features needed in VirtualLeaf, we want to simulate the growth of procambium between cambium cells.

Such a simulation would be a considerable step toward explaining the growth of veins in plant leaves.

In contrast, the emerging field of Engineered Living Materials (ELMs) focuses on selfrepairing, self-supporting growing materials and overall sustainability [5].

ELMs enclose a living component during the forming (engineering phase) or utilisation of the material and can additionally encompass non-biogenic materials.

Cell form stability:

VirtualLeaf defines cell walls as the series of wall elements between two cells. We need longitudinal cells that hold their configuration for procambium cells and their differentiated xylem and phloem cells (plant cell types for generating vascular tissue).

Cell wall adherence:

In case two parallel cell walls grow close to each other, they will grow together and form a shared cell wall between the cells. If two cells press on a third cell from both sides, the third cell will not form a pointed end but will instead retract.

Simulation start design:

Vector graphic drawing importer enables complex initial states to analyse specific growth situations.

Contact Authors

Richard W. van Nieuwenhoven nieuwenhoven@iap.tuwien.ac.at Fabian Buranits e12042705@student.tuwien.ac.at Ille C. Gebeshuber gebeshuber@iap.tuwien.ac.at





Exner Lectures 2024

Milestones for a future worth living Vienna, Austria, May 2024

References

Contact the Authors

[1] Richard W. van Nieuwenhoven, Manfred Drack, and Ille C. Gebeshuber. "Engineered materials: Bioinspired "good enough" vs. maximized performance". In: *Advanced Functional Materials* 34 (48) (Dec. 2023). ISSN: 1616-3028.
DOI: 10.1002/adfm.202307127. URL: http://dx.doi.org/10.1002/adfm.202307127.

[2] Christopher B. Field et al. "Primary Production of the Biosphere: Integrating Terrestrial and Oceanic Components". In: Science 281 (5374) (1998), pp. 237–240. DOI: 10.1126/science.281.5374.237. eprint: https://www.science.org/doi/pdf/10.1126/science.281.5374.237. URL: https://www.science.org/doi/abs/10.1126/science.281.5374.237.

[3] Yinon M. Bar-On, Rob Phillips, and Ron Milo. "The biomass distribution on Earth". In: Proceedings of the National Academy of Sciences 115 (25) (2018), pp. 6506–6511. DOI: 10.1073/pnas.1711842115. eprint: https://www.pnas.org/doi/pdf/10.1073/pnas.1711842115. URL: https://www.pnas.org/doi/abs/10.1073/pnas.1711842115.

[4] Thomas B. H. Schroeder et al. "It's Not a Bug, It's a Feature: Functional Materials in Insects". In: Advanced Materials 30 (19) (2018), p. 1705322. DOI: https://doi.org/10.1002/adma.201705322. eprint: https://onlinelibrary.wiley.com/doi/pdf/10.1002/adma.201705322. URL: https://onlinelibrary.wiley.com/doi/abs/10.1002/adma.201705322.

[5] Wil V. Srubar. "Engineered Living Materials: Taxonomies and Emerging Trends". In: Trends in Biotechnology 39 (6) (June 2021), pp. 574–583. DOI: 10.1016/j.tibtech.2020.10.009. URL: https://doi.org/10.1016/j.tibtech.2020.10.009.

[6] Fridolin Krausmann et al. "Growth in global materials use, GDP and population during the 20th century". In: *Ecological Economics* 68 (10) (Aug. 2009), pp. 2696–2705. DOI: 10.1016/j.ecolecon.2009.05.007. URL: https://doi.org/10.1016/j.ecolecon.2009.05.007.

[7] Matthew Fraser, Laxmi Haigh, and Alvaro Conde Soria. *The Circularity Gap Report 2023*. Amsterdam: Circle Economy, 2023. URL: https://www.circularity-gap.world/2023.

Richard W. van Nieuwenhoven nieuwenhoven@iap.tuwien.ac.at Fabian Buranits e12042705@student.tuwien.ac.at Ille C. Gebeshuber gebeshuber@iap.tuwien.ac.at E134-03 Institute of Applied Physics TU Vienna (Austria)



Exner Lectures 2024

Milestones for a future worth living Vienna, Austria, May 2025

[8] Roeland MH Merks et al. "VirtualLeaf: an open-source framework for cell-based modeling of plant tissue growth and development". In: *Plant physiology* 155 (2) (2011), pp. 656–666.

[9] Dirk De Vos et al. "Simulating leaf growth dynamics through metropolis-Monte Carlo based energy minimization". In: Journal of Computational Science 9 (July 2015), pp. 107–111. DOI: 10.1016/j.jocs.2015.04.026. URL: https://doi.org/10.1016/j.jocs.2015.04.026.

